Meta analysis

# Prevalence of Hand Hygiene and Its Risk to Hand Eczema: A Meta-Analysis

Lely Tri Pangesti<sup>1)</sup>, Bhisma Murti<sup>1)</sup>, Burhannudin Ischan<sup>2)</sup>

<sup>1)</sup>Masters Program in Public Health, Universitas Sebelas Maret <sup>2)</sup>Faculty of Medicine, Universitas Muhammadiyah Surakarta

#### ABSTRACT

**Background:** Hand eczema is an inflammation of the skin that is limited to the hands and/or wrists. Since the pandemic began, washing hands is one of the actions that can be taken as an effort to prevent the spread of COVID-19. With the increasing frequency of hand washing by health workers during the pandemic, it is important to evaluate the risk of developing hand eczema in health personnel.

**Subjects and Method:** Meta-analysis was carried out according to the PRISMA flow chart and the PICO model (Population: health workers, Intervention: high frequency of hand washing, Comparison: low frequency of hand washing, Outcome: Hand eczema). The databases used are Google Scholar, PubMed, Scopus, Proquest, and Science Direct. Keywords used (hand hygiene) OR (frequency hand washing) AND (hand eczema). There were 17 cross-sectional studies published in 2018 to 2022 that met the inclusion criteria. Analysis was performed with Revman 5.3.

**Results:** A meta-analysis was performed on 17 cross-sectional studies from China, Turkey, India, Thailand, Denmark, Sweden, Bulgaria and Ethiopia. The total sample size is 31,154. A meta-analysis of 10 cross-sectional studies concluded that hand hygiene with a frequency of 8 to 10 times per day has a 1.46 times the risk of having hand eczema compared to hand hygiene with a frequency of <8 times per day (aOR=1.46; 95% CI 1.46 to 1.80; p<0.001). A meta-analysis of 10 cross-sectional studies concluded that hand hygiene with a frequency of 15 to 20 times per day has a 1.58 times the risk of experiencing hand hygiene compared to a frequency of <15 times per day (aOR=1.58; 95% CI 1.43 to 1.74; p<0.001).

**Conclusion:** The higher the frequency of hand hygiene, the higher the risk of hand eczema.

**Keywords:** hand hygiene, risk of hand eczema, health personnel

#### **Correspondence:**

Lely Tri Pangesti. Masters Program in Public Health, Universitas Sebelas Maret. Jl. Ir Sutami 36A, Surakarta 57126, Jawa Tengah. Email: lellytrip@gmail.com. Telepon: 082223360202.

#### Cite this as:

Pangesti LT, Murti B, Ischan B (2023). Prevalence of Hand Hygiene and Its Risk to Hand Eczema: A Meta-Analysis. J Epidemiol Public Health. 08(01): 98-108. https://doi.org/10.26911/jepublichealth.2023.08.01.09

Journal of Epidemiology and Public Health is licensed under a Creative Commons Attribution-NonCommercial-ShareAlike 4.0 International License.

# BACKGROUND

Hand eczema is an inflammation of the skin that is limited to the hands and/or wrists. It is a common condition, with a lifetime prevalence of up to 14.5% in the general population (Quaade et al., 2021). This condition is often debilitating and causes a decrease in the quality of life of patients who are risk factors for hand eczema, with endogenous and exogenous factors known to play the

most significant role (Mortz et al., 2014). While exogenous factors include contact allergies and exposure to irritants (Meding, 1990). Wet work activities and hand washing have also been implicated as risk factors for hand eczema, but other studies have found no association (Bryld et al., 2003).

During the COVID-19 pandemic, hand hygiene, which includes washing hands with soap and using hand sanitizers that use alco-

e-ISSN: 2549-0273

hol, has been recommended to reduce the spread of the virus. One way to maintain hand hygiene is to wash your hands. Hand washing is an act of cleaning hands using ordinary soap or antimicrobial soap and water (WHO, 2017). Hand washing is one of the actions that can be taken as an effort to prevent the spread of COVID-19. The use of hand washing products that contain detergents or alcohol and improper hand washing procedures can cause skin disorders such as dermatitis (Abtahi-Naeini, 2020).

Research on the relationship between handwashing and hand eczema in workers in health care settings reported that there were 21% of cases in one year. Every day, 30% of eczema cases in workers in health care settings are caused by washing hands with soap more than 20 times, 45% of cases are caused by using hand sanitizers more than 50 times and 54% of cases are caused by using gloves for more than 2 hours (Hamnerius et al., 2018).

Subsequent research on contact dermatitis and the risk of developing skin disorders stated that based on the experience of workers in health care facilities in Wuhan, out of 376 total workers, 74% of them had skin disorders. The most frequently reported skin disorders were desquamation with a prevalence rate of 68.6%, and papules or erythema with a prevalence rate of 60.4% (Balato et al., 2020).

In the study of Stoeva et al., 2019, high frequency of handwashing was associated with self-reported work-related skin symptoms in dental students in a previous study (OR 2.42, 95% CI: 1.06 to 5.52), when adjusting for other factors in the regression model logistically, the impact of frequent hand washing increased, even hand washing ≥8 times per day was significantly associated with work-related skin symptoms (aOR1.41, 95%CI: 1.11-1.80).

With the increasing frequency of hand washing carried out by health workers in the pandemic era, it is important to evaluate the risk of developing hand eczema in health workers by suggesting guidelines on proper hand washing, use of hand sanitizers or hand sanitize and the use of personal protective equipment in the form of gloves to avoid an increase in the risk of hand eczema which can reduce comfort at work. Therefore, this meta-analytic review aims to present an overview of the relationship between habitual hand hygiene (hand washing frequency) and the risk of hand eczema. These conditions prompted the authors to conduct research on the prevalence of hand hygiene with the risk of hand eczema among health workers.

### SUBJECTS AND METHOD

### 1. Study Design

The meta-analysis was carried out with the PRISMA flowchart using Google Scholar, PubMed, Scopus, and Science Direct databases. Keywords used (hand hygiene) OR (frequency hand washing) AND (hand eczema). There were 17 studies with a cross-sectional study design published in 2018-2022 that met the inclusion criteria. Analysis was performed with Revman 5.3.)

### 2. Steps of Meta-Analysis

Meta-analysis is carried out through 5 steps as follows:

- 1) Formulate research questions using the PICO model (PICO as follows Population= population aged ≥18 years. Intervention=Vaccination. Comparison= Not vaccinated. Outcome= COVID-19 infection).
- 2) Search primary study research articles from electronic databases and libraries, such as PubMed, Science Direct, and Google Scholar.
- 3) Conduct screening and quality assessment of primary research articles.

- 4) Extracting and analyzing data into the RevMan 5.3 application.
- 5) Interpret results and draw conclusions.

### 3. Inclusion Criteria

Full-text paper article using a cross-sectional study. The relationship measure used by HR. The analysis used was multivariate with adjusted odds ratio (aOR). The research subjects were health workers. One of the interventions is hand hygiene, namely the frequency of hand washing. English articles. Outcome is hand eczema.

### 4. Exclusion Criteria

Articles with research subjects of more than 4 years, do not have a hand eczema variable and the articles are not written in English.

**5. Operational Definition of Variables Articles in this study** are adapted to PICO. Article search was carried out according to the criteria according to the PICO model. There is a PICO in this study, the population is health workers, the intervenetion is hand hygiene (frequency of hand washing), and hand eczema as an outcome.

A health personnel is any person who devotes himself in the health sector who has knowledge and/or skills in the health sector which for certain types require authority to

carry out health efforts.

**Hand hygiene** is an activity related to cleaning hands, seen from the aspect of hand washing frequency > 10 times and > 20 times per day.

**Hand eczema** is an inflammatory disorder of the epidermis characterized by the presence of small elastic glands filled with fluid on the palms of the hands.

# 6. Study Instruments

Quality assessment in this study used a critical appraisal checklist for cross-sectional studies published by the Joanna Briggs Institute.

#### 7. Data Analysis

The articles in this study were collected according to the PRISMA flowchart and analyzed using the Review Manager 5.3 application. The analysis was carried out by calculating the effect size and heterogeneity consistency value (I²) of the selected research results. The results of data analysis are in the form of forest plots and funnel plots.

#### **RESULTS**

The results of the article search were obtainned from the meta-analysis process using the PRISMA flowchart in Figure 2.

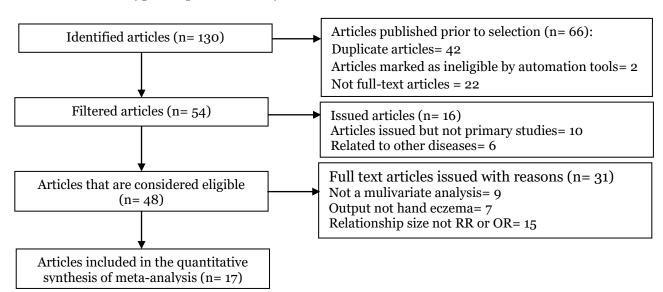


Figure 1. PRISMA diagram search for hand eczeme articles in health workers because of hand hygiene

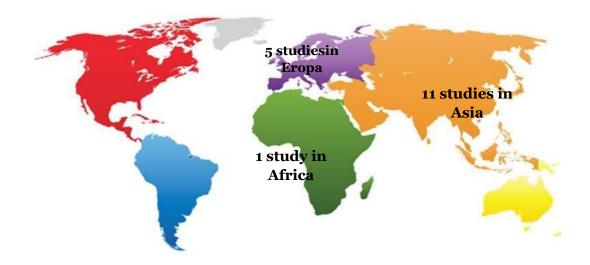


Figure 2. Map of the Research Area

n this study related to the prevalence of hand hygiene with the risk of hand eczema in health workers from 17 articles originating from four continents, namely Asia, Africa and Europe. There were 11 studies originating from the continent of Asia, 5 studies from the continent of Europe and 1 study from the continent of Africa. Assessment of study quality was carried out quantitatively and qualitatively, this study used a critical appraisal checklist for cross-sectional stu-

dies (Moola et al., 2017). Critical appraisal which consists of 11 questions. Each "yes" answer was given a score of 2, "unclear" answer was given a score of 1 and "no" answer was given a score of 0. The assessment of the quality of the study is shown in Table 1. Based on the answers from the quality assessment, the total score of the answers ranged from 13 to 16 scores. it shows that the quality of the article is feasible for meta-analysis.

Table 1. Assessment of article quality with a cross-sectional study design

Article (Year)	question criteria						_ Total		
Article (Tear)	1	2	3	4	5	6	7	8	
Huang et al. (2020)	2	2	1	1	2	2	2	2	14
Lan et al. (2020)	2	2	2	2	1	2	2	2	15
Zhu (2020)	2	2	2	2	2	2	2	2	16
Metin et al. (2020)	2	1	2	1	2	2	2	O	13
Altunistik et al. (2020)	2	2	2	2	2	1	2	2	16
Jindal et al. (2020)	2	2	1	2	2	2	2	2	15
Erdem et al. (2020)	2	2	2	1	2	2	1	2	14
Falay Gur et al. (2021)	2	2	2	2	2	2	2	2	16
Papitchaya et al. (2022)	2	1	2	2	1	2	2	1	13
Techasatian et al. (2021)	2	2	2	2	2	2	2	2	16
Zhang et al. (2017)	2	2	2	2	2	2	2	O	14
Yuksel et al. (2020)	2	2	1	2	2	2	2	2	15
Hamnerius et al. (2018)	2	1	2	2	2	1	2	1	13
Hamnerius et al. (2021)	2	2	2	2	2	2	2	2	16
Stoeva et al. (2019)	2	2	1	2	2	2	2	2	15
Stoeva (2018)	2	2	2	2	1	2	2	2	15
Mekonnen et al. (2019)	2	1	2	2	2	1	2	2	14

# Description of the question criteria:

- 1 = Are the criteria for inclusion in the sample clearly defined?
- 2 = Are the research subjects and settings explained in detail?
- 3 = Is exposure measured in a valid and reliable way?
- 4 = What are the standard criteria used for measuring objective conditions?
- 5 = Were confounding factors identified?
- 6 = Was a strategy to deal with confounding factors stated
- 7 = Are the results measured in a valid and reliable way?
- 8 = Has a proper statistical analysis been carried out?

# **Answer score description:**

- o = No
- 1 = Can't tell
- 2 = Yes

Table 2. Description of the primary cross-sectional hand hygiene study with hand eczema with each PICO

Huang et al. (2020) China 34 Health personnel washing 8-10/day washing <8/day & eczema (2020) China 542 Health personnel Health personnel Health personnel (2020) Turkey 526 Health personnel Altunistik et al. Turkey 276 Health personnel Jindal et al. (2020) India 160 Health personnel Erdem et al. (2020) Turkey 170 Health (2021) Turkey 184 Gold Health (2021) Turkey 185 Gold Health personnel Jindal et al. (2020) Turkey 186 Gold Health personnel Health personnel Erdem et al. (2020) Turkey 186 Gold Health (2021) Turkey 186 Gold Health personnel Erdem et al. (2020) Turkey 1970 Health personnel (2021) Turkey 198 Gold Health personnel (2021) Turk	Author	Country	Total	P	I	C	О
Lan et al. (2020)   China   542   Health   Frequency of hand washing 8-10 / day washing	(Year)		Sample				
Lan et al. (2020) China 542 Health personnel Metin et al. (2021) China 376 Health personnel Metin et al. (2020) Turkey 526 Health personnel Altunistik et al. Turkey 276 Health Jindal et al. (2020) India 160 Health personnel Mashing 8-10 / day reception washing 8-10 / day washing 15 - 20 / day washing 15 - 2	Huang et al. (2020)	China	34		1 2		
Lan et al. (2020) China 542 Personnel personnel All washing 8-10 / day washing 8-10 / day Frequency of hand washing 8-10 / day Frequency of hand washing 8-10 / day Personnel All washing 8-10 / day Personnel Washing 8-10 / day Personne				personnel		<i>O</i> , <b>t</b>	eczema
Zhu et al. (2021)   China   376   Health personnel washing 8-10 / day washing < 8 / day eczema   Health personnel washing 8-10 / day washing < 8 / day was					- , ,	, ,	
China   376	Lan et al. (2020)	China	542				Hand
Metin et al. (2020) Turkey 526 Health personnel Mashing 8-10 / day Frequency of hand personnel washing 8-10 / day Frequency of hand personnel washing 8-10 / day Frequency of hand washing 8-10 / day washing 15 - 20 / day washing 15 - 20 / day washing 8-10 / day washing 15 - 20 / day washing 15 - 20 / day washing 8-10 / day washing 15 - 20 / day							
Metin et al. (2020)  Altunistik et al.  Turkey  Z76  Health personnel  Jindal et al. (2020)  Jindal et al. (2020)  Turkey  Jindal et al. (2020)  Turkey  Tedem et al. (2020)  Falay Gur et al.  (2021)  Turkey  Techasatian et al.  Thailand  (2021)  Turkey  Techasatian et al.  Thailand  Zhang et al. (2017)  Turkey  Turkey  Turkey  Techasatian et al.  Thailand  Zahang et al. (2020)  Turkey  Techasatian et al.  Thailand  Syeden  Techasatian et al.  Turkey  Syeden  Falay Gur et al.  Thailand  Sos  Health personnel  Terquency of hand personnel  Terquency of hand washing 8-10 / day Frequency of hand washing 15 - 20 / day  Frequency of hand washing 15 - 20 / day  Tercquency of hand washing 15 - 20 / day  Tercquency of hand washing 15 - 20 / day  Tercquency of hand washing 15 - 20 / day  Tercquency of hand washing 15 - 20 / day  Tercquency of hand washing 15 - 20 / day  Trequency of hand washing 15 - 20 / day  Trequency of hand washing 15 - 20 / day  Trequency of hand washing 15 - 20 / day  Trequency of hand washing 15 - 20 / day  Trequency of hand washing 15 - 20 / day  Trequency of hand washing 15 - 20 / day  Frequency of hand washing 15 - 20 / washing 15 - 20 / day  Frequency of hand washing 15 - 20 / washing 15 - 20 / washing 15 - 20 / day  Frequency of hand washing 15 - 20 / washing 15 -	Zhu et al. (2021)	China	376				
Altunistik et al. Turkey 276 Health personnel day Jindal et al. (2020) India 160 Health personnel Leading personnel Jindal et al. (2020) India 160 Health personnel Leading							
Altunistik et al. (2020)  Jindal et al. (2020)  India  Ioo  India  Ioo  Health personnel Health personnel Mashing 8-10 / day Frequency of hand washing 8-10 / day Frequency of hand washing 8 / day washing 8 / day washing 8-10 / day washing 8-10 / day washing 8-10 / day washing 8-10 / day washing 8 / day washing 8-10 / day washing 8-10 / day washing 8-10 / day washing 15 - 20 / day  Papitchaya et al. (2021)  Turkey  India  Indi	Metin et al. (2020)	Turkey	526				
Personnel   Health   Prequency of hand   Washing \$8-10 / day   Frequency of hand   Washing \$8-10 / day   Prequency of hand   Washing \$8-10 / day   Prequency of hand   Washing \$8-10 / day   Prequency of hand   Washing \$15 - 20 / day   Prequency of hand   Washing \$15 - 20 / day   Prequency of hand   Prequency of hand			_				
Frequency of hand washing 8-10 / day washing < 8 / day eczema  Erdem et al. (2020) Turkey 170 Health personnel washing 8-10 / day washing < 8 / day eczema  Falay Gur et al. Turkey 601 Health personnel washing 15 - 20 / day  Falay Gur et al. Thailand (2021) Frequency of hand personnel washing 15 - 20 / day  Falay Gur et al. Thailand 2333 Health personnel washing 15 - 20 / day  Techasatian et al. Thailand (2021) Frequency of hand personnel washing 15 - 20 / day  Techasatian et al. (2017) China 954 Health personnel washing 15 - 20 / day  Thailand (2020) Denmark 954 Health personnel washing 15 - 20 / day  Techasatian et al. (2017) China 954 Health personnel washing 15 - 20 / day  Techasatian et al. (2017) China 954 Health personnel washing 15 - 20 / day  The personnel washing 15 - 20 / day  The personnel washing 15 - 20 / day  Techasatian et al. (2017) China 954 Health personnel washing 15 - 20 / day  Techasatian et al. (2017) China 954 Health personnel washing 15 - 20 / day  The personnel washing 15 - 20 / day  Techasatian et al. (2017) China 954 Health personnel washing 15 - 20 / day  Techasatian et al. (2017) China 954 Health personnel washing 15 - 20 / day  Techasatian et al. (2017) China 954 Health personnel washing 15 - 20 / day  Techasatian et al. (2017) China 954 Health personnel washing 15 - 20 / day  Techasatian et al. (2017) China 954 Health personnel washing 15 - 20 / day  Techasatian et al. (2017) China 954 Health personnel washing 15 - 20 / day  Techasatian et al. (2017) China 954 Health personnel washing 15 - 20 / day  Techasatian et al. (2017) China 954 Health personnel washing 15 - 20 / day  Techasatian et al. (2017) China 954 Health personnel washing 8-10 / day  Techasatian et al. (2017) China 954 Health personnel washing 8-10 / day  Techasatian et al. (2018) Frequency of hand washing 4 / day  Techasatian et al. (2018) Frequency of hand washing 4 / day  Techasatian et al. (2018) Frequency of hand washing 4 / day  Techasatian et al. (2018) Frequency of hand washing 8-10 / day  Techasatian et al. (2		Turkey	276				
Erdem et al. (2020) Turkey 170 Health personnel washing $8-10$ / day washing $< 8$ / day eczema washing $< 8$ / day washing $< 8$ / day eczema washing $< 8$ / day eczema washing $< 8$ / day eczema washing $< 8$ / day was		T 1'					
Erdem et al. (2020)  Turkey  T	Jindal et al. (2020)	India	160				
Falay Gur et al. Turkey 601 Health Frequency of hand (2021)				personnel	wasning 8-10 / day	wasning < 8 / day	eczema
Falay Gur et al. Turkey 601 Health personnel washing $15-20$ / washing $<15$ /day eczema (2021)  Papitchaya et al. Thailand (2022)	Erdem et al. (2020)	Turkey	170	Health	Frequency of hand	Frequency of hand	Hand
Falay Gur et al. (2021)  Papitchaya et al. (2022)  Papitchaya et al. (2022)  Techasatian et al. (2017)  China (2021)  Turkey (2021)  Papitchaya et al. (2017)  China (2021)  Papitchaya et al. (2017)  Papitchaya et al. (2017)  China (2021)  Techasatian et al. (2017)  Techasatian et al. (2017)  Techasatian et al. (2017)  Thailand (2021)  Thailand (202				personnel	washing 15 – 20 /	washing <15/day	eczema
Papitchaya et al.   Thailand   333   Health   Personnel   Washing 15 - 20   Washing <15/day   eczema							
Papitchaya et al. Thailand 333 Health personnel washing $15 - 20$ / washing $15 - 20$		Turkey	601				Hand
Papitchaya et al. (2022)	(2021)			personnel		washing <15/day	eczema
$ \begin{array}{c ccccccccccccccccccccccccccccccccccc$						_	
Techasatian et al. Thailand 805 Health personnel washing $15 - 20$ / washing $15 - 20$		Thailand	333				
Techasatian et al. Thailand 805 Health personnel washing 15 – 20 / day  Zhang et al. (2017) China 954 Health personnel washing 15 – 20 / day  Yuksel et al. (2020) Denmark 954 Health personnel washing 8-10 / day  Hamnerius et al. Sweden 9,051 Health personnel washing 15 – 20 / day  Hamnerius et al. (2021) Sweden 6,886 Health personnel washing 8-10 / day  Hamnerius et al. (2021) Sweden 6,886 Health personnel washing 8-10/day washing 8-10/day washing <8/d> Frequency of hand washing 8-10/day washing <8/day eczema Frequency of hand washing 8-10/day washing <8/day eczema washing 8-10/day washing <8/day eczema washing 8-10/day washing <8/day washing <8/day eczema washing 8-10/day washing <8/day	(2022)			personnel		washing <15/day	eczema
Zhang et al. (2017)   China   954   Health   Frequency of hand   Frequency of hand   Hand   eczema	m 1 1	m1 11 1	•	1.1			1
Zhang et al. (2017)  China  954  Health personnel washing 15 - 20 / day  Yuksel et al. (2020)  Denmark Hamnerius et al.  Sweden (2018)  Sweden  Sweden  6,886  Health personnel Washing 15 - 20 / day  Health Prequency of hand washing 8-10 / day Washing 8-10 / day Washing 4 / day Washing 4 / day Washing 8 / day Washing 5 / day Washing 6 / day Washing 8 / day Washing 6 / day Washing 6 / day Washing 8 / day Washing 8 / day Washing 6 / day Washing 6 / day Washing 8 / day		Thailand	805				
Zhang et al. (2017)China954Health personnelFrequency of hand washing 15 - 20 / dayFrequency of hand washing 15 - 20 / dayFrequency of hand washing 15 - 20 / dayYuksel et al. (2020)Denmark954Health personnelFrequency of hand washing 8-10 / dayFrequency of hand washing 8-10 / dayFrequency of hand washing 15 - 20 / washing 15 - 20 / dayHamnerius et al. (2018)Sweden (2018)Health personnelFrequency of hand washing 15 - 20 / dayFrequency of hand washing 15 - 20 / washing 15 - 20 / dayHamnerius et al. (2021)Sweden (6,886)Health personnel washing 8-10/day & wash	(2021)			personnel	<i>C</i> ,	washing <15/day	eczema
Personnel washing $15-20$ / washing $<15$ /day eczema day  Yuksel et al. (2020) Denmark 954 Health Frequency of hand personnel washing $8-10$ / day washing $<8$ / day eczema washing eczema Hamnerius et al. Sweden 9,051 Health Frequency of hand personnel washing $15-20$ / washing $35-20$ / washing $3$	7home at al. (201=)	China	0=4	ما عام ما تا		Enganger of hond	II and
Yuksel et al. (2020) Denmark 954 Health personnel washing 8-10 / day washing < 8 / day washing < 8 / day eczema  Hamnerius et al. Sweden 9,051 Health personnel washing 15 – 20 / washing < 15/day eczema  Hamnerius Sweden 6,886 Health personnel washing 8-10/day washing < 8/day eczema  Hamnerius washing 15 – 20 / washing < 15/day eczema  Hamnerius Sweden 6,886 Health personnel washing 8-10/day washing < 8/day & eczema	Znang et al. (2017)	China	954				
Yuksel et al. (2020) Denmark 954 Health personnel washing 8-10 / day washing < 8 / day eczema Hamnerius et al. Sweden 9,051 Health personnel washing 15 - 20 / washing < 8 / day eczema Hamnerius Sweden 6,886 Health personnel washing 15 - 20 / washing < 15 / day eczema Hamnerius Sweden 6,886 Health personnel washing 8-10 / day washing < 8 / day washing < 8 / day eczema Hamnerius Sweden 6,886 Health personnel washing 8-10 / day washing < 8 / day washing < 8 / day eczema				personner		washing <15/day	eczema
personnel washing 8-10 / day washing < 8 / day eczema Hamnerius et al. (2018)  Health Frequency of hand personnel washing 15 - 20 / washing < 15/day eczema Washing 15 - 20 / washing < 15/day eczema Washing 15 - 20 / washing < 15/day eczema  Hamnerius Sweden 6,886 Health Frequency of hand personnel washing 8-10/day washing < 8 / day eczema  Washing 8 - 10 / day washing < 8 / day eczema  Washing 8 - 10 / day washing < 8 / day eczema  Washing 8 - 10 / day washing < 8 / day eczema	Vuksal at al (2020)	Donmark	054	Haalth		Fraguency of hand	Hand
Hamnerius et al. Sweden 9,051 Health Frequency of hand personnel washing 15 – 20 / washing <15/day eczema day  Hamnerius Sweden 6,886 Health Frequency of hand et al. (2021) Health Frequency of hand personnel washing 8-10/day washing <8/day washin	i uksei et al. (2020)	Delillark	954				
personnel washing 15 – 20 / washing <15/day eczema day  Hamnerius Sweden 6,886 Health Frequency of hand et al. (2021) washing 8-10/day washing 8-10/day washing <8/day wash	Hamnerius et al	Sweden	0.051				
Hamnerius Sweden 6,886 Health Frequency of hand Frequency of hand et al. (2021) washing 8-10/day & washing <8/day & eczema		bweden	9,001				
Hamnerius Sweden 6,886 Health Frequency of hand Frequency of hand et al. (2021) Health Frequency of hand personnel washing 8-10/day & washing <8/day & eczema	(=010)			personner		aoiiiig \15/ aay	седени
et al. (2021) personnel washing 8-10/day & washing <8/day & eczema	Hamnerius	Sweden	6.886	Health		Frequency of hand	Hand
		554521	3,223				
	( )			F 5111101	15-20/day	<15 times/day	

Author	Country	Total	P	I	С	0
(Year)		Sample				
Stoeva et al. (2019)	Bulgaria	467	Health personnel	Frequency of hand washing 8-10/day & 15-20/day	Frequency of hand washing <8/day & <15 times/day	Hand eczema
Stoeva (2018)	Bulgaria	4,675	Health personnel	Frequency of hand washing 15 – 20 / day	Frequency of hand washing <15/day	Hand eczema
Mekonnen et al. (2019)	Ethiopia	422	Health personnel	Frequency of hand washing 8-10 / day	Frequency of hand washing < 8 / day	Hand eczema

Table 3 Data on Adjusted Odds Ratio Prevalence of Hand Hygiene (frequency of hand washing 8-10 times per day) with Hand Eczema

Author	Year	oOP.	95%Cl		
		aOR	<b>Lower Limit</b>	<b>Upper Limit</b>	
Huang et al	2020	0.54	0.25	1.18	
Lan <i>et al</i>	2020	2.17	1.38	3.42	
Zhu <i>et al</i>	2021	1.68	0.98	1.38	
Metin et al	2020	3.57	1.67	7.82	
Altunistik <i>et al</i>	2020	1.27	0.98	1.38	
Jindal <i>et al</i>	2020	1.19	0.92	1.53	
Yuksel <i>et al</i>	2020	1.73	1.26	2.73	
Hamnerius <i>et al</i>	2021	1.16	0.98	1.38	
Stoeva <i>et al</i>	2019	1.44	0.72	2.88	
Mekonnen <i>et al</i>	2019	1.80	1.10	3.10	

Table 4 Data on Adjusted Odd Ratio Prevalence of Hand Hygiene (frequency of hand washing 15-20 times per day) with Hand Eczema

Author	Year	oOD.	95%Cl		
		aOR	<b>Lower Limit</b>	Upper Limit	
Huang et al	2020	1.13	0.47	2.73	
Erdem <i>et al</i>	2020	3.28	1.00	10.81	
Falay-Gur <i>et al</i>	2021	1.39	1.20	1.62	
Papitchaya <i>et al</i>	2022	2.01	1.24	3.24	
Techasatian et al	2021	1.55	1.09	2.21	
Zhang <i>et al</i>	2017	1.66	1.08	2.36	
Hamneriusn <i>et al</i>	2018	1.43	1.12	1.83	
Hamnerius <i>et al</i>	2021	1.78	1.43	2.21	
Stoeva <i>et al</i>	2019	2.42	1.06	5.52	
Stoeva <i>et al</i>	2018	1.78	1.39	2.27	

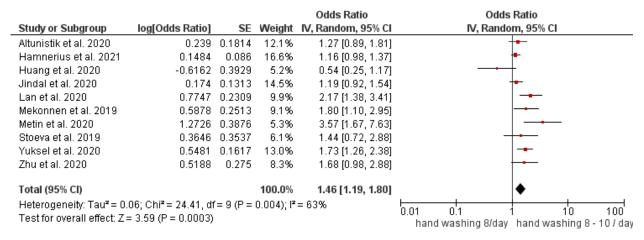


Figure 3. Forest plot of hand eczema based on the frequency of hand washing 8 to 10 times per day

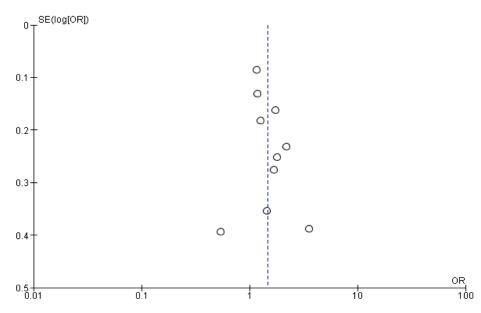


Figure 4. Funnel Plot of Hand Eczema Mortality Based on the Frequency of Handwashing 8 to 10 Times Per Day

Interpretation of the results of the meta—analysis process can be seen through the Forest plot. The forest plot in Figure 3 shows that there is a relationship between hand hygiene and the risk of hand eczema in health workers. Health workers with a frequency of washing hands 8 to 10 times per day have a risk of developing hand eczema by 1.46 times compared to those with a frequency of washing hands <8 times per day and the relationship is statistically significant (aOR=

1.46; 95% CI=1.19 to 1.80; p<0.001). The forest plots also show the estimated effect between primary studies that were investigated in the meta-analysis assessing large or heterogeneous variation with I2 = 63% (p=0.004). Calculation of the estimated effect is done with a random effect model approach.

The funnel plot in Figure 4 shows that in a cross-sectional study, there is no publiccation bias as indicated by the symmetrical distribution of the right and left plots.

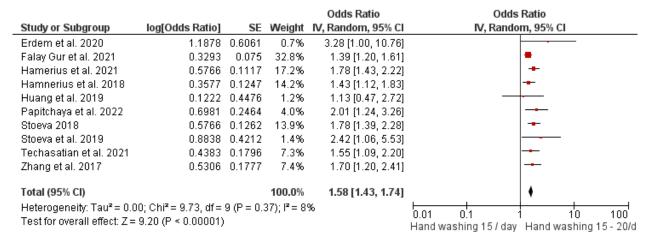


Figure 5. Forest plot of hand eczema based on the frequency of hand washing 15 to 20 times per day

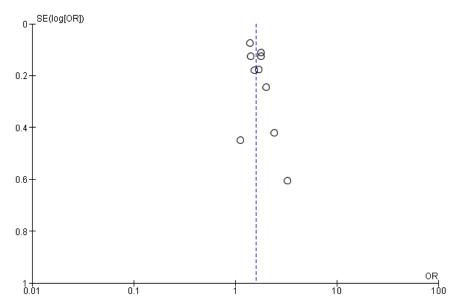


Figure 6. Hand eczema funnel based on the frequency of hand washing 15 to 20 times per day

Interpretation of the results of the metaanalysis process can be seen through the Forest plot. The funnel plot in Figure 6 shows that there is a relationship between hand hygiene and the risk of hand eczema in health workers. Health workers who have a frequency of hand washing 15 to 20 times per day have a risk of hand eczema as much as 1.58 times compared to a frequency of hand washing <15 times per day and the relationship is statistically significant (aOR=1.58; 95% CI 1.43 to 1.74; p<0.001). The forest plots also show the estimated effect between primary studies that were investigated in the meta-analysis assessing small or homogeneous variation at  $I^2 = 8\%$  (p= 0.370). Thus, the calculation of the estimated effect is carried out using the random effect model approach.

The funnel plot in Figure 6 shows that the distribution of effects is more to the right of the estimated average vertical line than to the left, indicating publication bias. The location of the distribution of effect estimates is more to the right of the estimated average vertical line, while the location of the average estimate in the forest plot also shows the results to the right of the vertical hypothesis o, so the publiccation bias exaggerates the effect of the actual risk of hand eczema (over-estimated).

### **DISCUSSION**

This systematic review research and metaanalysis discusses the risk prevalence of hand hygiene for hand eczema. The independent variable analyzed was hand hygiene, which included washing hands 8 to 10 times a day and 15 to 20 times a day. The dependent variable studied was the risk of Hand eczema among health workers.

Given the associated risks of hand eczema, there is a need to advocate for proper hand care advice even for washing hands less than 8-10 times a day. It is recommended to use a moisturizer, several times per day and especially after washing hands, to keep the skin hydrated (Beiu et al., 2020).

The results of the primary study conducted by meta-analysis showed an epidemiological study design with a larger sample, different demographic characteristics in both developed and developing countries, thus providing a basis for concluding that hand hygiene affects the risk of developing hand eczema in health workers (Riedel et al. al., 2019).

The results of the meta-analysis showed that 8 to 10 times washing hands daily is enough to cause a significantly higher risk of hand eczema than someone who rarely washes their hands. On the other hand, no significant association has been established between the use of alcohol hand rub and hand eczema, however, healthcare workers often perceive alcohol disinfection to be more damaging to the skin than hand wash-

ing. although alcohol-based hand rubbing was found to cause less skin irritation than hand washing in skin hydration tests, erythema and transepidermal water loss (Loffler et al., 2007).

This study explains again that alcohol can be a viable substitute for washing hands with soap because it is just as effective in reducing hand bacterial contamination without a significant risk of hand eczema (Girou, 2020).

Information on the prevalence of hand eczema is essential to guide intervention and primary prevention of the condition developing in healthcare workers at risk for exposure to hand eczema. There have been various reports of the high prevalence of hand eczema related to hand hygiene recommendations during the COVID-19 pandemic. Research in Denmark in 2021 reported that 28.6% of Danish children experienced incidents of hand eczema after returning to child care and frequent application of hand washing in the child care (Simonsen et al., 2021).

Hand hygiene is very important in protecting against exposure to the transmission of the COVID-19 virus, it has been shown that frequent hand washing increases hand eczema (Guertler et al., 2020).

A cross-sectional study in Turkey, health professionals reported that the prevalence of hand eczema increased from 23.1% before the COVID-19 outbreak, to 72.5% after 1 month of the COVID-19 pandemic outbreak (Metin et al., 2020). This meta-analytic study used articles that had controlled for confounding factors or confounding factors which could be seen from the previous primary study inclusion criteria used, namely the results of multivariate analysis in the form of adjusted odds ratio (aOR).

Confounding factor is a combination of estimation of the relationship between expo-

sure and the disease under study, by other factors that have a relationship, either with disease or with exposure. This confounding factor influences the relationship or effect of exposure to the occurrence of disease which is estimated by the study to be not the same as the actual relationship or effect that occurs in the target population, in other words, the study results are incurrect (Murti, 2008).

In this study there were 17 articles regarding the prevalence of hand hygiene with the risk of hand eczema in health workers processed using the Revman 5.3 application.

The results of forest plots with research articles with a cross-sectional design show that hand hygiene with a frequency of washing hands 8 to 10 times per day has a 1.47 times risk of experiencing hand eczema compared to hand hygiene washing hands less than 8 times per day and is statistically significant (aOR =1.46;95% CI=1.19 to 1.80; p<0.004). Hand hygiene frequency of washing hands 15 to 20 times per day has a risk of 1.58 times experiencing Hand eczema compared to Hand hygiene washing hands <15 times per day and statistically significant (aOR=1.58; 95% CI=1.43 to 1.74; p<0.001). In the analysis, the cross-sectional study design found by the researchers is a crosssectional design in all primary studies. The strength of this study is that it can confirm that a temporal relationship to exposure precedes disease.

The limitation of this study is the existence of publication bias shown in the funnel plot and language bias because in this study only articles published in English were used, thus ignoring articles published in other languages. In this study there are limitations in the search for articles. Not many articles have been analyzed for hand eczema and hand hygiene variables, because there are still few studies on hand eczema using multivariate analysis. The retrospective study stu-

dy used in the systematic review and metaanalysis itself had several limitations including the availability, quality, and completeness of the data in the notes included in the primary study.

### **AUTHOR CONTRIBUTION**

Lely Tri Pangesti as a researcher who selects topics, searches for and collects research data. Bhisma Murti and Burhannudin Ichsan conducted a critical appraisal and review related to the process of writing this article.

#### **ACKNOWLEDGEMENT**

Thanks to Allah SWT and the author's parents and friends for supporting the author in compiling this article.

#### FUNDINGS AND SPONSORSHIP

The study was self-funded.

#### CONFLICT OF INTEREST

There is no conflict of interest in this study.

### REFERENCES

Altunisik TS, Altunisik N, Turkmen D, Ersoy Y (2020). Relationship between hand hygiene and cutaneous findings during COVID-19 pandemic. J Cosmet Dermatol. 19(10):2468-2473. doi: 10.1111-/jocd.13656.

Blicharz L, Czuwara J, Samochocki Z, Rudnicka L (2020). Hand eczema-A growing dermatological concern during the COVID-19 pandemic and possible treatments. Dermatol Ther. 33(5): e13-545. doi: 10.1111/dth.13545.

Cavanagh G, Wambier CG (2020). Rational Hand hygiene during the coronavirus 2019 (COVID-19) pandemic. J Am Acad Dermatol. 82(6): e211. doi: 10.10-16/j.jaad.2020.03.090

CEBM (2014). Critical Appraisal Checklist for Cross-Sectional Study. Center for Evidence Based Management

- Hamnerius N, Svedman C, Bergendorff O, Björk J, Bruze M, Pontén Al (2018). Wet work exposure and hand eczema among healthcare workers: a cross-sectional study. Br J Dermatol. 178(2): 452-461. doi: 10.1111/bjd.15813.
- Jindal R, Pandhi D (2020). Hand hygiene practices and risk and prevention of hand eczema during the COVID-19 pandemic. Indian Dermatol Online J. 11(4): 540-543. doi: 10.4103/idoj.I-DOJ\_448\_20.
- Kendziora B, Guertler A, Ständer L (2020). Evaluation of hand hygiene and onset of hand eczema after the outbreak of SARSCoV-2 in Munich. Eur J Dermatol. 30(6):668-673. doi: 10.1684/e-jd.2020.3923.
- Lan J, Song Z, Miao X, Li H, Li Y, Dong L, Yang J, et al. (2020). Skin damage among health care workers managing coronavirus disease2019. J Am Acad Dermatol. 82(5): 1215-1216. doi: 10.10-16/j.jaad.2020.03.014.
- Lotfinejad N, Peters A, Pittet D (2020). Hand hygiene and the novel coronavirus pandemic: the role of healthcare workers. J Hosp Infect. 105(4):776-777. doi: 10.1016/j.jhin.2020.03.017.
- Mekonnen TH, Yenealem DG, Tolosa BM (2019). Self-report occupational related contact dermatitis: prevalence and risk factors among healthcare workers in Gondar town, Northwest Ethiopia, 2018—a cross-sectional study. Environ Health Prev Med. (1):11. doi: 10.1186/s12199-019-0765-0.
- Murti B (2018a). Prinsip dan Metode Riset Epidemiologi (Principles and Methods

- of Epidemiological Research) V. Karanganyar: Program Studi Ilmu Kesehatan Masyarakat.
- Murti B (2018b). Prinsip dan Metode Riset Epidemiologi (5th ed) (Principles and Methods of Epidemiological Research). 5th edn. Surakarta: Program Studi Ilmu Kesehatan Masyarakat, Program Pascasarjana, Universitas Sebelas Maret.
- WHO Interim Guidance (2020). Infection prevention and control during health care when novel coronavirus (nCoV) infection is suspected. World Health Organization. Available at: https://www.who.int/publications/i/item/106 65-331495. Accessed October 31, 2022.
- Yan Y, Chen H, Chen L, Cheng B, Diao P, Dong L, Gao X, et al. (2020). Consensus of Chinese experts on protecttion of skin and mucous membrane barrier for health-care workers fighting against coronavirus disease 2019. Dermatol Ther. 33(4): e13310. doi:10.1111/dth.-13310.
- Yüksel YT, Ebbehøj NE, Agner T (2022). An update on the prevalence and risk exposures associated with hand eczema in Danish hospital employees: a cross-sectional questionnaire-based study. Contact Dermatitis. 86(2):89-97. doi: 10.1111/cod.13990.
- Zhang D, Zhang J, Sun S, Gao M, Tong A (2018). Prevalence and risk factors of hand eczema in hospital-based nurses in northern China. Australas J Dermatol. 59(3): e194-e197. doi: 10.1111/-ajd.12672.